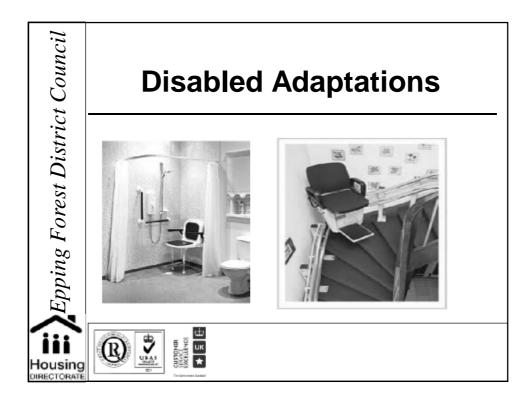






| t Council | Disabled Adaptations | | | | | | | |
|--------------------------------|--------------------------------------|--------------------------------------|------------------|--|--|--|--|--|
| stric | Disabled Facilities Grants | <u>2012/ 13</u> | <u>2013/14</u> | | | | | |
| Epping Forest District Council | Occupational Therapist Referrals: | Q1- 15 Q2- 17 Q3- 16 Q4- 30 | Q1- 33 Q2- 50 | | | | | |
| Epping | Total : | <u>78</u> | <u>83</u> | | | | | |
| Housing | | | | | | | | |

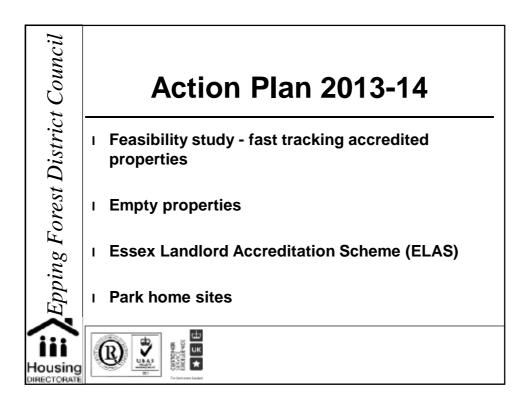


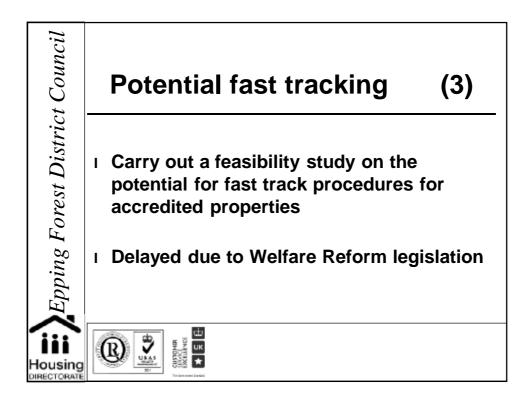












| Epping Forest District Council | Empty Properties (4&7 | | | | | | 7) | | |
|--------------------------------|--|----------|---------|----------|-----------------------|------|------|------|--|
| Distric | | arget fo | or 2012 | s 40 Ior | ong term empties back | | | to | |
| est. | Number of empty properties brought back to use ann | | | | | | | | |
| or | | 2007 | 2008 | 2009 | 2010 | 2011 | 2012 | 2013 | |
| F | | 0 | 4 | 4 | 3 | 45 | 60 | 115 | |
| Epping Epping | · |) 💐 | | | | | | | |

